



"Luxe collaboration between Airstream and Mercedes-Benz." — Men's Journal



the Manual Contraction of the



Turnkey adventure.

The Airstream Interstate EXT is what happens when an American icon meets the world's premier carmaker. The end result is something that drives as perfectly as it sleeps. A combination of luxury touring coach and private jet. Ready to go at the turn of a key and perfect for any adventure – wine country, tailgates, golf trips or exploring our national parks. The only thing you'll be missing with an Interstate is an excuse to stay home.



Experience the legends...

Airstream

Founded in 1931, Airstream is truly an American icon. With a sterling reputation, built on a foundation of unique designs, futuristic innovations and dependable durability, Airstream has been inspiring adventures for over 85 years.

Mercedes-Benz

Since its inception in 1886, Mercedes-Benz has also been renowned and synonymous with unmatched automotive luxury, performance and advanced technologies.







It's no surprise, when these two world-class companies rallied together to create the Airstream Interstate, it made perfect sense. By pairing sleek Airstream styling with the precision engineering of the Mercedes-Benz Sprinter, the result is a seamless expression of power, opulence, comfort and reliability: the Airstream Interstate.

All Airstream Interstates are luxuriously appointed with a variety of stunning colors, finishes, and fabrics. Your options abound – choose the seating, socializing and sleeping arrangements that best fit your individual preference.



Often imitated, never replicated.

Everything in or on the Airstream Interstate EXT – from cabinets to curtains, power awning to engine – performs as well as it drives. This motor coach has no equal at any trim level, with 50 best-in-class features that come standard. Yes, standard. Every touch point, latch, door and button is reassuringly solid – letting you know it's well crafted for a lifetime of use.















Plenty of galley for everything from breakfast to cocktail hour.





Luxury, squared.



Best-in-class storage systems.

Four Wheel Drive, On Demand.



Optional on demand, four wheel drive maintains the utmost traction, stability, and control.

Ride on Air.



Optional air suspension system for improved drivability, stability, and comfort.

Watch a video about Air Ride Suspension.



The power to go anywhere. The comfort to keep you there.

Best-in-Class Features

Performance

When it comes to performance, unsurpassed quality and unbeatable durability. Airstream[®] and Mercedes-Benz[®] lead the way. The award-winning Mercedes-Benz Sprinter is built to Airstream's unique specifications to ensure that dozens of premium chassis upgrades come standard on every Airstream Interstate.

CHASSIS

- ★ Mercedes-Benz[®] Sprinter 3500 extended
- ★ Mercedes-Benz[®] 3.0L V6 turbo diesel
- ★ 5-Speed automatic transmission
- ★ 188 horsepower / 325 lbs torque
- ★ 20,000 mile oil maintenance intervals
- ★ 5,000 pounds towing capacity
- ★ BlueTEC emission & fuel reduction technology
- ★ Battery assist
- * In-dash maintenance monitoring system
- ★ Multi-function steering wheel w/trip computer
- ★ Tilt & telescopic steering wheel
- ★ Heated windshield
- ★ Heated driver & passenger swivel seats
- ★ Heated power mirrors
- ★ Rear window defrost
- * Power windows
- ★ Power door locks
- ★ Hidden storage compartment
- ★ Overhead map lights
- ★ Overhead compartment for sunglasses
- ★ Locking glove box
- ★ Driver & passenger door entry lighting
- ★ Entry assist handles at each door
- ★ Custom floor mats
- * Alcoa® DuraBright forged aluminum wheels
- ★ All season tires
- ★ Hidden spare tire
- ★ High gravity suspension package
- ★ Heavy duty shocks
- ★ Heavy duty springs
- ★ Heavy duty stabilizer bars
- ★ Heavy duty bushings
- ★ Heavy duty brakes
- ★ Heavy duty 220 amp alternator
- * Leather wrapped steering wheel

- ✓ Amazing car like handling
- ✓ Easy to drive
- ✓ Quick acceleration
- ✓ Outstanding torque
- ✓ Exceptional fuel mileage (18+ MPG)
- Maximum strength & durability





Safety

★ Multiple safety airbags

★ Lane keeping assist

★ Trailer stability assist

* High beam assist

★ Rear camera assist

* Side camera(s) assist

★ Bi-Xenon headlights

★ Rear view monitor assist

★ Automatic rain sensing wipers

★ Headlamp cleaning system

★ Blind spot assist

★ Collision prevention assist

★ Front & rear parking assist

★ Child tethers on select floorplans

Your safety is Airstream's and Mercedes-Benz' highest priority. Dozens of landmark safety innovations have been integrated into the Airstream Interstate to help protect you, your passengers and your cargo.

SAFETY

- * Automatic headlamp on and off
 - ★ Fog lamps
 - ★ First aid kit
 - ★ Emergency flashlight
 - ★ Fire extinguisher
 - * LP gas detector
 - * Smoke & CO alarm
 - ✓ Superior safety
 - ✓ State of the art systems
 - Feel confident & in control

Collision Prevention Assist

★ Load adaptive electronic stability program





Lane Keeping

Assist



Blind Spot

Assist





Airstream + Mercedes-Benz

Design

World-renowned quality, craftsmanship and engineering goes into all aspects of design from luxurious interiors to exquisite exteriors along with technological excellence that delivers the most highly advanced state-of-the-art systems on the road today.

INTERIOR

- ★ Airstream® interior design & styling
- ★ Aluminum ceiling & trim
- ★ High gloss laminate cabinetry
- ★ Flush mount & solid shut cabinet hardware
- \star Slide-free interior cabinet finish out
- ★ Ultraleather[®] seating
- ★ Dupont Corian[®] countertop
- ★ Magic Suede® on walls & window coverings
- ★ Marine plank style synthetic flooring
- ★ Power day/night shades w/remote control
- ★ Adjustable LED lighting
- ★ Vanity mirrors in cockpit visors
- ✓ Luxuriously appointed
- ✓ Stunning colors, finishes, and fabrics
- ✓ Bold, beautiful, contemporary design



Grand Tour Side Screen Door

EXTERIOR

- ★ Automotive exterior design & styling
- ★ Full body kit (front, sides, rear)
- ★ Chrome enhancement kit
- ★ Airstream[®] & Mercedes-Benz[®] badging
- ★ Integrated hidden hitch cover
- ★ 3M[®] Protective Film on rear bumper
- \star OE factory color coded components
- ★ Power auto-retract entry step
- ★ Undercarriage LED lighting
- ★ LED lighting service box locations
- \star Locking service boxes
- ★ LED patio light
- \star Armless power awning w/LED adjustable lighting
- \star Aerodynamic awning transition caps
- ★ Side screen door
- ★ Rear power screen door
- $\checkmark\,$ Beautiful body lines & superior stance
- \checkmark Uncompromising presence on the road
- $\checkmark\,$ Sleek, sophisticated & stunning style
- Stand apart from the crowd



Rear Power Screen Door

SYSTEMS

- ★ Construction 7 layer/1.5 inch composite flooring system, EcoBatt[®] insulation throughout, premium heavy duty grade materials, latches, and hardware
- Plumbing macerator waste pump with power hose reel with power knife valves, heated fresh and grey tanks, tankless hot water heater
- ★ Electrical multiplex touchpad electronic controls w/ 7 inch master control screen and integrated energy management system, LP generator w/noise-reduction resonator, 2 AGM house batteries, converter/inverter, & 300 watts of solar panels
- ★ NAV highly advanced GPS navigation system
- Storage integrated storage throughout including overhead, under beds/sofa, galley and more
- ★ Entertainment In-dash multimedia with satellite & HD radio, Pandora[®], smart phone connectivity and much more; in-cabin HD LED widescreen TV (2), Blu-Ray[™] Player, in-motion local TV antenna, pre-wired for satellite systems
- ★ Options four-wheel drive, rear air suspension with automatic ride height, 4-point hydraulic level jack system
- ✓ Solid, heavy duty, rattle free construction
- ✓ High-grade materials & components
- $\checkmark\,$ Superior sound deadening from road noise
- $\checkmark\,$ Outstanding insulation from cold/hot conditions
- ✓ Advanced onboard systems with ease of use
- ✓ Well designed. Well built.

SUPPORT

- ★ 24/7 Emergency Roadside Assistance & 24/7 Technical Hotline
- ★ 3 Year/36,000 Mile Warranty
- ★ Coast to Coast Dealer Network







Armless Power Awning with LED Lighting



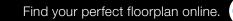






Floorplans

Interstate Lounge EXT







Bed Conversion

Lounge EXT

Interstate Grand Tour EXT

-//



Bed Conversion

Grand Tour EXT





Bed Conversion

Grand Tour EXT Twin

Rest stop without the stopping.



Exterior Colors



Available in three exterior colors: Brilliant Silver Metallic, Arctic White, or Jet Black.







Interior Décor



Columbian Walnut





Ultraleather® Seating Choice





Countertop

Flooring



Cabinetry



Light Camel





Ultraleather[®] Seating Choice







Countertop





Cabinetry



Beach Wood





Ultraleather® Seating Choice






Countertop





Cabinetry



The handy workstation (Grand Tour EXT only) is the perfect place to catch up on the day's events, check in with work or write your masterpiece.

Interstate Lounge EXT Specifications

(+)

Chassis	Mercedes-Benz® Sprinter 3500 Extended	
Engine	Mercedes-Benz [®] 3.0L V6 Turbo Diesel	
Emissions	BlueTEC SCR Technology, 50 State – EPA/CARB Standards	
Horsepower	188 HP / 325 lbs torque	
Transmission	5 Speed Automatic	
Axle Ratio	3.92	
Wheelbase	170 in.	
MPG*	18+ Estimated Highway	
Chassis Safety System	Mercedes-Benz® Adaptive ESP® (Electronic Stability Program)	
GVWR/GCWR	11,030 lbs/15,250 lbs	
UBW	9,300 lbs 2WD/9,575 4WD (add 90 lbs for air suspension and 240 lbs leveling jacks)	
00000	1,730 lbs 2WD/1,455 4WD (deduct 90 lbs for air suspension and 240 lbs leveling jacks)	
Tow Package	Mercedes-Benz [®] Hitch, 7 Pin Trailer Plug, Brake Control Pre-wired	
Tow Capacity**	Up to 5,000 lbs	
Trailer Safety System	Mercedes-Benz [®] Trailer Stability Assist System	
Overall Length	24 ft. 1 in.	
Overall Height	9 ft. 8 in. 2WD/9 ft. 11 in. 4WD (inc A/C & Antenna)	
Overall Width	6 ft. 7.7 in.	
Interior Height/Width	6 ft. 2.25 in. / 5 ft. 10 in.	
Tank Capacities	26 gals (Fresh), 27 gals (Grey), 13 gals (Black)	
LPG	14.55 gals (61.9 lbs) 77% fill	
Diesel Fuel	24.5 gals	

Air Conditioner	13,500 BTU	
Furnace	16,000 BTU	
Water Heater	60,000 BTU On-Demand Continuous Flow	
Heated Tanks	Fresh and Grey Tanks (12 volt)	
Refrigerator & Freezer	3.1 cu. ft. (12 volt and 110 volt)	
Microwave	1.2 cu. ft. Drawer Microwave	
Cooktop	2 Burner with Integrated Cover	
Safety Components	LP Gas Detector, Smoke and $\rm{CO}_{_2}$ Alarm, Fire Extinguisher, First Aid Kit	
Plumbing System	Macerator Pump System	
TV Antenna	Omni Directional In-motion VHF/UHF	
TV Cable	Cable TV Outlets/Hook-ups	
TV Satellite	Pre-wired for Satellite Dish	
Electrical System	Touch Screen/Touch Pad Electronic Controls with Energy Management System	
Converter/Inverter	50 amp Multi-stage Charger, 1,000 Watt Pure Sine Inverter	
Generator	2.5 kW (LPG) with Auto Start and Ultra Quiet Resonator	
Batteries (Coach)	4 – 12 Volt Deep Cycle Maintenance Free Group 24 AGMs	
Shore Power	30 amp/110 Volt Service	
Solar Power	300 Watt Solar System	
Support	24/7 365 Roadside Assistance	
Warranty***	3 Years/36,000 Miles Airstream	
	3 Years/36,000 Miles Mercedes-Benz® 5 Years/100,000 Miles Mercedes-Benz® Engine	

* Actual mileage may vary due to load, driving style, and overall conditions.

** Typical tow capacity will range from 4,200-5,000 lbs dependent upon build spec and intended vehicle loading with people, cargo, and fluids.

*** New Vehicle Limited Warranty. Individual components may vary. See Owners Manual for specific warranty coverage and information.

Safety Features	Watch a video about our safety features.
Multiple Safety Air Bags	STD
Collision Prevention Assist	STD
Lane Keeping Assist	STD
Blind Spot Assist	STD
Front & Rear Parking Assist	STD
High Beam Assist	STD
Rear & Side Camera Assist	STD
Rain Sensing Windshield Wipers	STD
Spare Tire	STD
Child Safety Tether Anchors (2)	STD



Cockpit Features

Heated Driver/Passenger Seats	STD
Tilt & Telescopic Steering Wheel	STD
Multifunctional Steering Wheel	STD
Locking Glove Box	STD
Entry Door Lighting	STD
Overhead Map Lights	STD
In-Dash Maintenance Monitoring System	STD
Touch Screen NAV/SAT Radio/DVD System (8 in.)	STD
Rear & Side View Camera Monitor	STD
Custom Carpet Floor Mats	STD
Privacy Shades	STD

Exterior Features

Full Body Kit	STD
Hidden Hitch Cover Rear Bumper	STD
3M [®] Protective Film Rear Bumper	STD
Fog Lamps	STD
Alcoa® DuraBright Aluminum Wheels	STD
Bi-Xenon Headlights with Washer System	STD
Heated Windshield	STD
Power Heated Mirrors	STD
Power Armless Awning with Auto-Retract	STD
Power Entry Step (sliding side door)	STD
LED Lighting – patio, service box locations, adjustable awning & under carriage	STD
Locking Service Boxes	STD
Exterior Shower with Hot & Cold Water	STD
LP Accessory Hook-up (Grill)	STD
Power Rear Screen	STD
Side Screen Door (Accordion Style)	STD
110V Outlet & HDMI Output	STD
Air Ride Suspension	OPT
4-Wheel Drive	OPT
Hydraulic Leveling Jacks	OPT



Main Cabin Features

High Gloss Laminate CabinetrySTIFlush-Mount & Solid Shut CabinetsSTIFlush-Mount & Solid Shut CabinetsSTIUltraleather® SeatingSTIMagic Suede® on Walls & Window CoveringsSTIPower Day/Night Window ShadesSTIPlank Style Synthetic FlooringSTIAdjustable LED LightingSTIDupont Corian® Pedestal Table (1)STILED Widescreen HDTVs (2)STIBlu-Ray™ PlayerSTIPower Rear SofaSTIUSB Charging PortsSTIOverhead Wardrobe ClosetOP
Ultraleather® Seating STE Magic Suede® on Walls & Window Coverings STE Power Day/Night Window Shades STE Plank Style Synthetic Flooring STE Adjustable LED Lighting STE Dupont Corian® Pedestal Table (1) STE LED Widescreen HDTVs (2) STE Blu-Ray™ Player STE Power Rear Sofa STE USB Charging Ports STE
Magic Suede® on Walls & Window Coverings STE Power Day/Night Window Shades STE Plank Style Synthetic Flooring STE Adjustable LED Lighting STE Dupont Corian® Pedestal Table (1) STE LED Widescreen HDTVs (2) STE Blu-Ray™ Player STE Power Rear Sofa STE USB Charging Ports STE
Power Day/Night Window Shades STI Plank Style Synthetic Flooring STI Adjustable LED Lighting STI Dupont Corian® Pedestal Table (1) STI LED Widescreen HDTVs (2) STI Blu-Ray™ Player STI Power Rear Sofa STI USB Charging Ports STI
Plank Style Synthetic Flooring STE Adjustable LED Lighting STE Dupont Corian® Pedestal Table (1) STE LED Widescreen HDTVs (2) STE Blu-Ray™ Player STE Power Rear Sofa STE Pass-Thru Rear Storage STE USB Charging Ports STE
Adjustable LED Lighting STE Dupont Corian® Pedestal Table (1) STE LED Widescreen HDTVs (2) STE Blu-Ray™ Player STE Power Rear Sofa STE Pass-Thru Rear Storage STE USB Charging Ports STE
Dupont Corian® Pedestal Table (1) STE LED Widescreen HDTVs (2) STE Blu-Ray™ Player STE Power Rear Sofa STE Pass-Thru Rear Storage STE USB Charging Ports STE
LED Widescreen HDTVs (2)STCBlu-Ray™ PlayerSTCPower Rear SofaSTCPass-Thru Rear StorageSTCUSB Charging PortsSTC
Blu-Ray [™] Player STE Power Rear Sofa STE Pass-Thru Rear Storage STE USB Charging Ports STE
Power Rear SofaSTEPass-Thru Rear StorageSTEUSB Charging PortsSTE
Pass-Thru Rear Storage STI USB Charging Ports STI
USB Charging Ports STE
Overhead Wardrobe Closet OP
Rear Hidden Floor Storage (N/A with Air Ride Suspension) STE
Additional Rear Seat STE
Fantastic [®] Fan with Rain Sensor STE
Rear Cabin Carpet Kit (Black) OP

Bathroom (Wet Bath) Features

Toilet	STD
One-Piece Shower	STD
Sink with Articulated Mirror	STD
Retractable Clothes Line	STD
Towel Rack	STD
Riveted Aluminum Porthole Door	

Galley Features

Dupont Corian® Countertop with Backsplash	
Dupont Corian [®] Galley Flip-up Shelf	STD
Sink with Integrated Cover	
Cooktop with Integrated Cover	

Information and Specifications are based on the 2019 model year and are subject to change without notice. For additional information, consult your Authorized Airstream Dealer.

Interstate Grand Tour EXT Specifications

(+)

Chassis	Mercedes-Benz® Sprinter 3500 Extended	
Engine	Mercedes-Benz® 3.0L V6 Turbo Diesel	
Emissions	BlueTEC SCR Technology, 50 State – EPA/CARB Standards	
Horsepower	188 HP / 325 lbs torque	
Transmission	5 Speed Automatic	
Axle Ratio	3.92	
Wheelbase	170 in.	
MPG*	18+ Estimated Highway	
Chassis Safety System	Mercedes-Benz® Adaptive ESP® (Electronic Stability Program)	
GVWR/GCWR	11,030 lbs/15,250 lbs	
UBW	Grand Tour: 9,050 lbs 2WD/9,325 lbs 4WD (add 90 lbs for Air suspension and 275 lbs for Jacks)	
	Grand Tour Twin: 8,684 lbs 2WD/8,959 lbs 4WD (add 90 lbs for Air suspension and 275 lbs for Jacks)	
0000	Grand Tour: 1,980 lbs 2WD/1,705 4WD (deduct 90 lbs for air suspension and 240 lbs leveling jacks)	
	Grand Tour Twin: 2,346 lbs 2WD/2,071 4WD (deduct 90 lbs for air suspension and 240 lbs leveling jacks)	
Tow Package	Mercedes-Benz® Hitch, 7 Pin Trailer Plug, Brake Control Pre-wired	
Tow Capacity**	Up to 5,000 lbs	
Trailer Safety System	Mercedes-Benz® Trailer Stability Assist System	
Overall Length	24 ft. 4.5 in.	
Overall Height	9 ft. 8 in. 2WD/9 ft. 11 in. 4WD (inc A/C & Antenna)	
Overall Width	6 ft. 7.7 in.	
Interior Height/Width	6 ft. 2.25 in. / 5 ft. 10 in.	
Tank Capacities	26 gals (Fresh), 27 gals (Grey), 14 gals (Black)	
LPG	14.55 gals (61.9 lbs) 77% fill	

nk Capacities	26 gals (Fresh), 27 gals (Grey),	14 gals (Black)	
PG	14.55 gals (61.9 lbs) 77% fill		***
			Mu Cc La Bili Frc Hit Re
			Ra Sp
			5 0

Diesel Fuel	24.5 gals	
Air Conditioner	13,500 BTU	
Furnace	16,000 BTU	
Water Heater	60,000 BTU On-Demand Continuous Flow	
Heated Tanks	Fresh and Grey Tanks (12 volt)	
Refrigerator & Freezer	5.0 cu. ft. Fridge/1.6 cu. ft. Drawer Freezer (110 volt)	
Microwave	1.2 cu. ft. Drawer Microwave	
Cooktop	2 Burner with Integrated Cover	
Safety Components	LP Gas Detector, Smoke and CO_2 Alarm, Fire Extinguisher, First Aid Kit	
Plumbing System	Macerator Pump System	
TV Antenna	Omni Directional In-motion VHF/UHF	
TV Cable	Cable TV Outlets/Hook-ups	
TV Satellite	Pre-wired for Satellite Dish	
Electrical System	Touch Screen/Touch Pad Electronic Controls with Energy Management System	
Converter/Inverter	50 amp Multi-stage Charger, 1,000 Watt Pure Sine Inverter	
Generator	2.5 kW (LPG) with Auto Start and Ultra Quiet Resonator	
Batteries (Coach)	4 – 12 Volt Deep Cycle Maintenance Free Group 24 AGMs	
Shore Power	30 amp/110 Volt Service	
Solar Power	300 Watt Solar System	
Support	24/7 365 Roadside Assistance	
Warranty***	3 Years/36,000 Miles Airstream 3 Years/36,000 Miles Mercedes-Benz® 5 Years/100,000 Miles Mercedes-Benz® Engine	

* Actual mileage may vary due to load, driving style, and overall conditions.

** Typical tow capacity will range from 4,200-5,000 lbs dependent upon build spec and intended vehicle loading with people, cargo, and fluids.

*** New Vehicle Limited Warranty. Individual components may vary. See Owners Manual for specific warranty coverage and information.

Watch a video about our safety features.
STD

Cockpit Features

Heated Driver/Passenger Seats	STD
Tilt & Telescopic Steering Wheel	STD
Multifunctional Steering Wheel	STD
Locking Glove Box	STD
Entry Door Lighting	STD
Overhead Map Lights	STD
In-Dash Maintenance Monitoring System	STD
Rear & Side View Camera Monitor	STD
Touch Screen NAV/SAT Radio/DVD System (8 in.)	STD
Custom Carpet Floor Mats	STD
Privacy Shades	STD

Exterior Features

Full Body Kit	STD
Hidden Hitch Cover Rear Bumper	STD
3M [®] Protective Film Rear Bumper	STD
Fog Lamps	STD
Alcoa® DuraBright Aluminum Wheels	STD
Bi-Xenon Headlights with Washer System	STD
Heated Windshield	STD
Power Heated Mirrors	STD
Power Armless Awning with Auto-Retract	STD
Power Entry Step (sliding side door)	STD
LED Lighting – patio, service box locations, adjustable awning & under carriage	STD
Locking Service Boxes	STD
Exterior Shower with Hot & Cold Water	STD
LP Accessory Hook-up (Grill)	STD
Power Rear Screen	STD
Side Screen Door (Sliding Panel)	STD
110V Outlet & HDMI Output	STD
Air Ride Suspension	OPT
4-Wheel Drive	OPT
Hydraulic Leveling Jacks	OPT

Main Cabin Features

Signature Aluminum Ceiling & Trim	STD
High Gloss Laminate Cabinetry	STD
Flush-Mount & Solid Shut Cabinets	STD
Ultraleather [®] Seating	STD
Magic Suede® on Walls & Window Coverings	STD
Built-in Work Station	STD
Power Day/Night Window Shades	STD
Plank Style Synthetic Flooring	STD
Adjustable LED Lighting	STD
Dupont Corian [®] Pedestal Table (1)	STD
LED Widescreen HDTVs (2)	STD
Blu-Ray [™] Player	STD
Power Rear Sofa (GT)	STD
Twin Rear Beds (GT Twin)	STD
Pass-Thru Rear Storage (GT)	STD
USB Charging Ports	STD
Locking Security Drawer (GT Twin)	STD
Pantry with Built-In Drawers & Shelves	STD
Overhead Wardrobe Closet (GT)	OPT
Rear Hidden Floor Storage (N/A with GT Twin or Air Suspension)	STD
Under Bed Storage Solutions (GT Twin)	STD
Fantastic [®] Fan with Rain Sensor	STD
Riveted Aluminum Porthole Door	STD
Additional Rear Seat (GT)	STD
Rear Cabin Carpet Kit (Black)	OPT

Bathroom (Wet Bath) Features

Toilet	STD
One-Piece Shower	STD
Sink with Articulated Mirror	STD
Retractable Clothes Line	STD
Towel Rack	STD

Galley Features

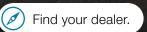
Dupont Corian [®] Countertop with Backsplash	STD
Dupont Corian® Galley Flip-up Shelf	STD
Sink with Integrated Cover	STD
Cooktop with Integrated Cover	STD
Waste Basket & Paper Towel Holder (built-in under galley top)	STD

Information and Specifications are based on the 2019 model year and are subject to change without notice. For additional information, consult your Authorized Airstream Dealer.



Best-in-class comes standard.

There's not just one reason why the Airstream Interstate has been the top selling Class B touring coach in the U.S. for the last five years in a row. With over 50 best-in-class features in every Interstate, the standard level of comfort and sophistication you deserve takes on new meaning. **Roll with the best.**[®] **Roll with Airstream**[®] **+ Mercedes Benz**[®].



AIRSTREAM

419 West Pike Street P.O. Box 629 Jackson Center, OH 45334 USA

937-596-6111 www.airstream.com



Our Exclusive Partner

Airstream is an exclusive partner of the Mercedes-Benz[®] Club of America and every purchase of a new Airstream Interstate Touring Coach comes with a *free one-year MBCA membership*.

AIRSTREAM

Product information, specifications, and photography in this brochure were as accurate as possible at time of printing. Photographs may contain some features that are optional on your vehicle. Since we continually strive to improve our products, actual products may differ. Prices and specifications are subject to change without notice. All capacities are approximate and dimensions are nominal. Some features or options may be different or unavailable in other countries.

Warning - The recreational vehicle weight must remain within the manufacturer's specified chassis weight limit. Do not overload the recreational vehicle through the addition of water, options, cargo or otherwise.

AIRSTREAM® and all related model names, slogans, logos and trademarks used herein are owned or used under license by Airstream, Inc.

All content and images © Airstream 2017 & 2018

INTST WEB 6/18

